# EX-Series® RailEX® B

# **Handrail Product Guide**

World leaders in the design and supply of Fibreglass Reinforced Plastic (FRP) Access Systems for industry.





We are pleased to be able to bring to you the most extensive range of FRP Handrail Products released yet welcome to the RailEX<sup>®</sup> System.

Treadwell's RailEX<sup>®</sup> Ergonomic Tubular Handrail System is an industrial rated composite handrail product which combines strength, durability and versatility, meaning the system is ideal for use in numerous applications in many industries.

With the flexibility to supply handrail as either components modulised panels to suit your exact requirements, Treadwell and the brand names EX-Series® and RailEX® are the names you can rely on.

#### A BRIEF HISTORY

Treadwell Group is one of the most established names in the supply of Access Systems throughout Australia.

Our centrally located Adelaide fabrication facility, coupled with our second to none distribution network across Australia and our commitment to quality and testing, allows our technical staff to provide engineering and design assistance for any project.

With a broad history of installation in a wide range of challenging applications, including industrial process plants, mining applications, marine and costal environments as well as public infrastructure, Treadwell has the experience to help you specify the right resin systems and products every time.

If you have any unique design problems, chances are we've encountered something similar before. Get in contact today Freecall 1800 246 800.

#### Treadwell Group Pty Ltd

P 1800 246 800 F 1300 763 521 sales@treadwellgroup.com.au treadwellgroup.com.au





Contents









- 04 RailEx<sup>®</sup> Handrail Selection Guide
- o5 Our Commitment to Testing
- o6 RailEX<sup>®</sup> Features & Benefits

#### 

- o5 RailEX<sup>®</sup> Round Tubular Handrail
- o5 RailEX<sup>®</sup> Round Standard Colours
- o6 RailEX<sup>®</sup> Round Overview
- o8 RailEX<sup>®</sup> Round Componentry
- 13 RailEX<sup>®</sup> Round Typical Sections
- 14 RailEX<sup>®</sup> Round Installation
- 14 RailEX<sup>®</sup> Round Gate System
- 15 RailEX<sup>®</sup> Engineering Design & Assistance
- 15 RailEX<sup>®</sup> Fabrication & Panelisation
- 16 RailEX<sup>®</sup> Round Specification Guide

#### **S**QUARE

- 17 RailEX<sup>®</sup> Square Tubular Handrail
- 17 RailEX<sup>®</sup> Square Standard Colours
- 18 RailEX<sup>®</sup> Square Overview
- 20 RailEX<sup>®</sup> Square Componentry
- 21 RailEX<sup>®</sup> Square Typical Sections
- 22 RailEX<sup>®</sup> Square Specification Guide
- 23 EX-Series<sup>®</sup> Resin Selection Guide
- 24 Chemical Resistance
- 28 Appendix 1: Test Reports

# Quality Policy

Quality is at the forefront of Treadwell Access Systems working practices. With over 15 years of manufacturing to the highest quality standards, Treadwell Access Systems prides itself on its reputation for implementing strict quality control measures, and strives to supply products that surpass customers expectations. The company works on a policy of 'continuous improvement'.

#### **Environment Policy**

Treadwell Access Systems is conscious of the impact it has on the environment and its associated responsibilities. The company is committed to ensuring its operations satisfy both legal obligations and more duties. Treadwell has been committed to sustainability for many years and is not just responding to current trends.

# **FRP Handrail Selection Guide**

#### **Our Commitment to Testing**

Structural integrity is paramount with access safety products. With this in mind, Treadwell has subjected all EX-Series systems to a stringent series of tests by approved international testing agencies. This stringent testing and test data allows engineers to review how the performance of this system exceeds the high standards demanded.



At the time of testing Treadwell's RailEX systems were the first completely FRP handrail system to have been tested by a NATA accredited laboratory to Australian Standards AS 1657 - 1992 and conform.



**Corrosion, Rust & Rot Proof** Treadwell's Superior Resin Systems offer exceptional resistance to acids, salts and alkalis; and are totally rot and termite proof.



Long Term Cost Benefits over Time Long service life, minimal maintenance costs and low installation cost all combine to provide a very competitive solution over time.



# Lightweight, High Strength & Easy to Install

This system is very lightweight, and hence very manageable — FRP has specific gravity one quarter that of steel and two thirds that of aluminium.



**No Protective Coating Required** Treadwell's unique surface finishing system which ensures UV stability in exposed applications means there is no need for costly surface treatment.



No Protective Coating Required Treadwell's unique surface finishing system which ensures UV stability in exposed applications means there is no need for costly surface treatment.







# Non-Conductive & Transparent to RF Transmission

Transparency to radiofrequency transmission and FRP's non-conductivity make this system ideal for applications exposed to strong currents and frequencies.

#### Virtually Maintenance Free

The need for very little maintenance doubtless makes RailEx the most favourable handrail choice for industrial handrail in today's world, where continual maintenance is both difficult to manange and very costly.

#### Competitive vs. Tradidional Alternatives

FRP is both constructed from a more economically sound raw material base that metallic alternatives and it is far more structurally sound when compared to timber or other plastic alternatives.

### **Materials of Construction**

RailEX FRP handrail is constructed from fibreglass rovings combined with a blend of thermosetting resin systems. All of the resins used in the production of EX-Series products contain UV inhibitors and fire retardant additives.





# RailEX®

# What is RailEX<sup>®</sup> Round Ergonomic Tubular Handrail?

Treadwell's RailEX<sup>®</sup> Ergonomic Round Tubular Handrail is an industrial rated composite handrail system which combines strength, durability and versatility meanning the system is ideal for use in numerous applications in a vast range of industries. Treadwell can supply RailEX<sup>®</sup> as either components or as fabricated handrail panels ready for installation.

We are pleased to be able to bring to you the most extensive range of FRP guardrail products released yet — Welcome to the RailEX<sup>®</sup> System.

Developed by Treadwell with the input of designers, and of course plan operators, at last this system offers you all benefits of traditional guardrail systems without the inherent problems - corrosion, welding and hot works permits for onsite modifications. Furthermore, this unique system is a first to be tested and conform with Australian Standards. AS 1657-1992 - RailEx<sup>®</sup> is the 'fit and forget' handrail system.





#### RailEX® Features and Benefits vs. Traditional Alternatives

	RailEX®	Stainless Steel	Galvanised Steel	Aluminium	Timber
Chemical Resistance	••••	••••	•	• • •	••••
Strength	••••	••••	••••	• • • • •	••
Lightweight	• • • • •	•	•	• • • • •	••
Electrical Resistance	• • • • •	•	•	• • • • •	••••

## EX-Series<sup>®</sup> Standard Colours

Treadwell's Standard Colours are Safety Yellow and Light Grey.

Contact Customer Service on 1800 246 800 or email us at sales@ treadwellgroup.com.au for custom requirements – custom colours are available on request.



#### Did You Know?

Treadwell has the resource and expertise to fabricate handrail to your exact requirements and furthermore, we specialize in drafting to save you the bother. See page 22 for more details.



# RailEX<sup>®</sup> Round System Overview

#### FAQ's

#### Dubious about the actual strength of FRP handrail?

 $\ensuremath{ Q : }$  Are RailEX® handrails are the strongest type of non-metallic handrail available?

A: They are, based on equal product weights comparisons.

- For higher strength and stiffness, RailEX® handrail panels incorporate glass reinforcing which no other plastic handrail features; for example, polypropylene handrails, which can be simply welded and are light-weight, will be affected by a much smaller temperature range than FRP and will not retain their structural integrity, especially on hot days outdoors.

- Likewise, for additional strength, RailEX<sup>®</sup> panels typically contain 15-20% more reinforcing content (glass) in comparison to alternative FRP handrail systems on the market.

#### You're perhaps au fait with metal, but not FRP?

 $\ensuremath{{\rm Q}}\xspace$  : How simply can I modify RailEX  $^{\otimes}$  handrail on site or even once it is installed?

A: Very simply. All that will be required is the correct tools to undertake the job, which consist mainly of simple carpenters' tools. All fittings are mechanically fastened and can be simply released by undoing fixings.

FRP handrail - why, when the frame must be metal?

**Q**: Is there a lot of point utilising RailEX<sup>®</sup> handrails, even though we are working in a corrosive environment, if frame work will be being built out of mild steel due to stainless steel not being viable?

A: Certainly there is. For industrial applications, Treadwell offers a family of FRP building products including structural shapes, grating, cladding and roofing, louvres, ridge vents & many other non-corrosive solutions, and our expertise includes in-house design and fabrication services.

#### How can you guarantee RailEX® will last outdoors?

**Q:** Does RailEX<sup>®</sup> offer better UV protection that alternative FRP materials?

A: Yes, RailEX<sup>®</sup> has additional means of UV protection.

- Railex<sup>®</sup>, which is only ever produced with premium EX-Series<sup>®</sup> Resin Systems, incorporates an optimum amount of UV inhibitors and stabilisers within the material.

- For longevity of surface serviceability, RailEX $^{\otimes}$  surface veils i pre-finished with a factory applied two pack surface coating.

One of the most common questions asked is about the cost of Treadwell products.

**Q:** How does RailEX<sup>®</sup> compare to stainless steel in price?

A: Treadwell's FRP materials are normally less than the cost of stainless steel.

**Q:** How does RailEX<sup>®</sup> compare to carbon steel in price?

A: Treadwell's FRP materials are generally more expensive than carbon steel when comparing material costs. However, when factoring in installation, handling, transportation and other associated expenses, the total installed cost of FRP is therefore more competitive.

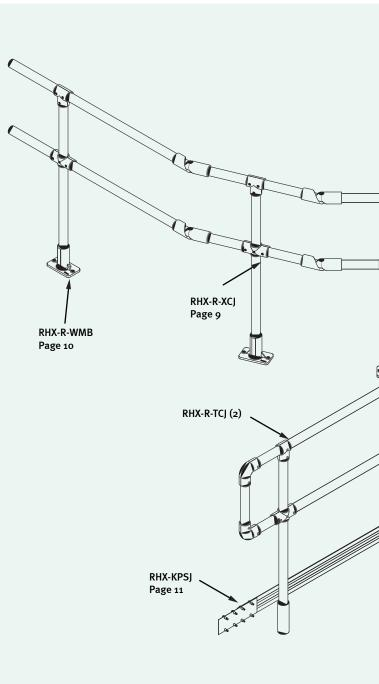
**Q:** How does RailEX<sup>®</sup> compare to aluminium in price?

A: Treadwell's FRP materials are usually priced competitively with aluminium and the total installed cost generally makes FRP a more price competitive choice than aluminium.

**Q:** How does RailEX<sup>®</sup> compare to wood in price?

A: Treadwell's FRP materials cannot compete with wood on price alone. Customers considering using FRP in place of wood should evaluate the strength, not the resistance and over all performance requirements for the application and choose the best material accordingly.

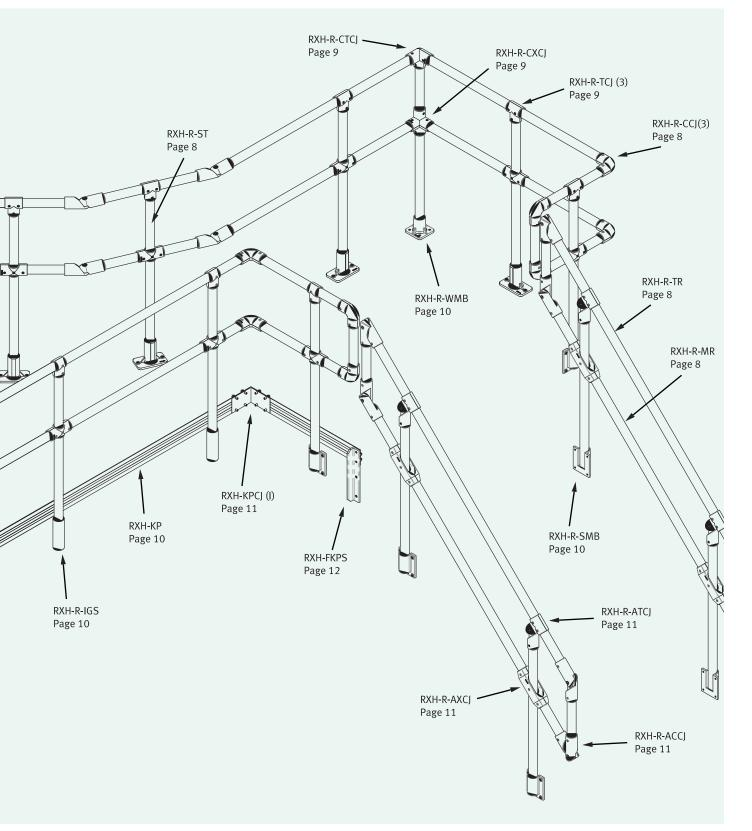
# RailEX<sup>®</sup> **R**O



This illustration is for parts visualization only and does not represent an actual layout.

**RailEX**<sup>®</sup>

# **UND Overview**



# **RailEX<sup>®</sup> Round Componentry**



#### **RailEX<sup>®</sup> Round Componentry**

Developed to compliment Treadwell's range of corrosion resistant structural solutions, RailEX<sup>®</sup> offers you the ideal solution for the harshest of destructive, chemical, laden environments, both inside and out.

All of the RailEX<sup>®</sup> components are completely fibreglass reinforced plastic (FRP) and are coated with a two pack UV resistant coating to provide the peace of mind that premature breakdown of the product will not result from exposure to elements.

F-RXH-R-TR		F-RXH-R-MR				
F-RXH-R-TR	No Ø					
Fixing Code: N/A	Maximum Length: 3 metres	Fixing Code:         N/A         Maximum Length:         1.45 metres				
Description: Standard Round Fibregla	iss Top Rail	Description: Standard Round Fibreglass Mid Rail				
RXH-R-ST		RXH-R-ST(S)				
RXH-R-ST		RXH-R-ST(S)				
RXH-R-ST	Maximum Length: 1.25 metres	RXH-R-ST(S)         Fixing Code:       N/A         Max. Height       1.25 metres         Description:				

# **RailEX**<sup>®</sup>

RXH-R-CC	J		
	0	.0	
Fixing Code:	RXG-SFKo6	Parts/Unit:	Two
Description:		c ii	

Standard Round Fibreglass 90° Corner Connection Joint

RXH-R-XCJ								
Fixing Code: RXG-SFKo6 Parts/Unit: Two								
Fixing Code: Description: Standard Rou	and Fibreglass Cross cc	Parts/Unit:	I					

Standard Round Fibreglass Tee Connection Joint, with three holes

#### RXH-R-TCJH3 RXH-R-TCJH2 RXG-SFKo6 Parts/Unit: SFK06 Parts/Unit: Fixing Code: Two Fixing Code: Two Description:

Description:

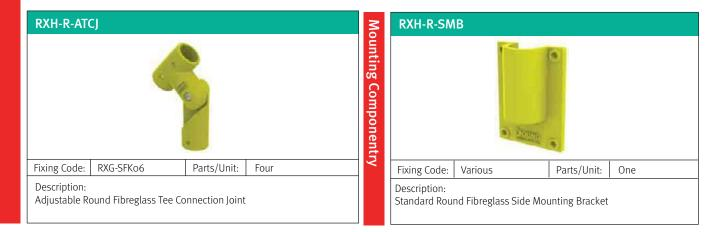
Standard Round Fibreglass Tee Connection Joint (only to be used where there is no join in the rail that the joint is supporting)

#### **RXH-R-TRC**



RXH-R-CTCJ			RXH-R-CXCJ				
				0			
Fixing Code:	RXG-SFKo6	Parts/Unit:	Two	Fixing Code:	RXG-SFKo6	Parts/Unit:	Two
Description: Standard Round Fibreglass Corner Tee Connection Joint			Description: Standard Rou	und Fibreglass Corner	Cross Connecti	on Joint	

RXH-R-ACCJ				RXH-R-AXCJ				
				• •	0	0		
Fixing Code: RXG-SF	Ko6	Parts/Unit:	Four		Fixing Code:	RXG-SFKo6	Parts/Unit:	Two
Description: Adjustable Round Fibreglass Corner Joint			Description: Adjustable Rc	ound Fibreglass Cross	Connection Joi	nt		






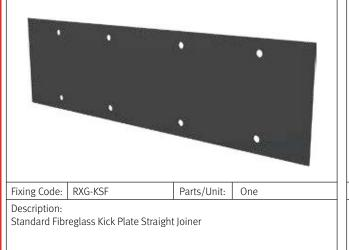
RXH-R-IGS	RXH-R-ATMB				
Fixing Code:         N/A         Parts/Unit:         One	Fixing Code: N/A Parts/Unit: Two				
Description: Standard Round In-Ground Sleave Mounting Bracket	Description: Standard Round Fibreglass Corner Cross Connection Joint				



# RXH-R-KP (R)



#### RXH-R-FKPSJ (R)



 Fixing Code:
 RXG-KSF
 Parts/Unit:
 One

 Description:
 Standard Fibreglass Kick Corner Joiner

#### RXH-R-KP (H)

RXH-R-FKPCJ (R)





# Fixing Code: RXG-KSF Parts/Unit: One Description: Standard Fibreglass Kick Plate Straight Joiner

#### CALL 1800 246 800 | FAX 1300 763 521 | sales@treadwellgroup.com.au

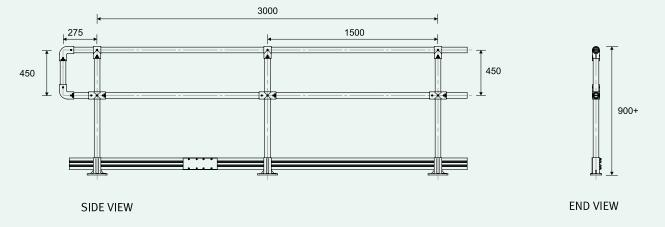
Ki	RXH-FKPS				Fix	RXH-SFKo6				
Kick Plate Componentry					Fixing Componentry					
	Fixing Code:	Included	Parts/Unit:	One		Fixing Code:	N/A	Parts/Unit:	Three	
	Description: Standard Fibre	eglass Kick Plate Cor	ner joiner			Description: Standard Kic	k Plate Straight Joiner			

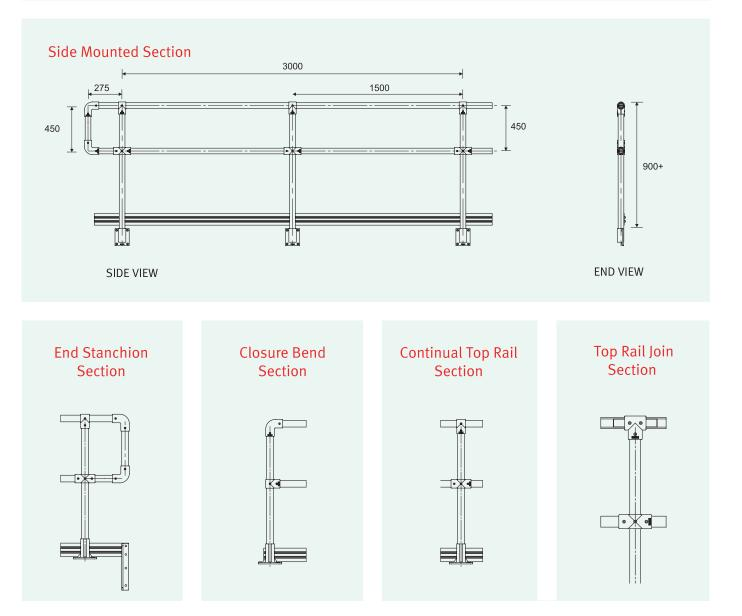






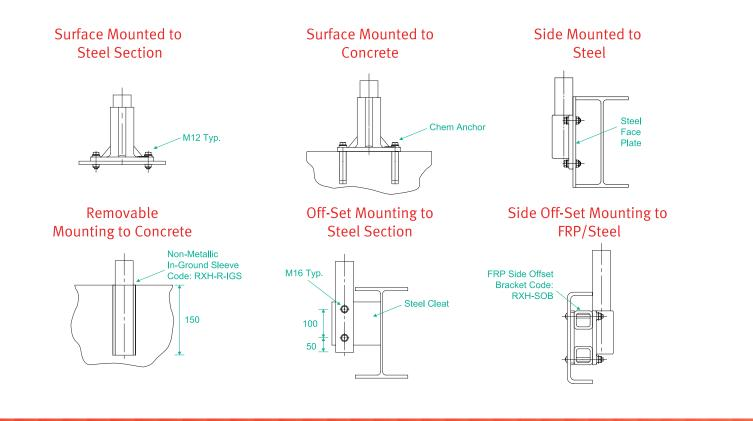
**Top Mounted Section** 






CALL 1800 246 800 | FAX 1300 763 521 | sales@treadwellgroup.com.au





## **RailEX® Round Gate System**



Having a gate that is organic with the rest of the Handrail system in use ensures ease of installation and optimal operating functionality. The RailEX<sup>®</sup> Self Closing Gate is robust and aesthetic, complimenting the durable qualities of the RailEX<sup>®</sup> system.


#### How to order RailEX<sup>®</sup> Self-Closing Gates

- 1. Nominate width of the the gate.
- 2. Nominate dimensions; height, top and mid rail spacing.
- 3. Nominate quantity.

# CAD

CAD File Availability RailEX<sup>®</sup> gate work sheets and CAD files are available upon request.

# RailEX



#### **Engineering Design & Assistance**

Treadwell specialises in supplying handrail in panels manufactured to suit your exact requirements.

From initial design through to site delivery, Treadwell can organise the lot for you.

All Treadwell requires in oder to undertake this service are the parametres from you to which the handrail needs to be manufactured, and our experienced design team can produce a detailed set of design drawings. These will then be submitted for client review and approval prior to being released to the Treadwell manufacturing department for actual fabrication.

Consider the benefits seriously! This saves you excessive site labour costs, makes for fast and efficient onsite installation and ensures you will end up with a satisfactory and professional finished product.



Because Treadwell is ever conscious that designers are a key stakeholder in our business, we have made the entire RailEX<sup>®</sup> componentry range available in several electronic file configurations. Contact us on 1800 246 800 to request your copy immediately.

#### **Fabrication & Panelisation**

Treadwell has the expertise and capacity to provide a turnkey handrail solution. From drafting or design, through to fabrication of handrail panels or modules and delivery as well — consider us to help solve your project management headaches.

All we need from you is a rail replacement or platform outline in order for us to be able to set about designing. We use the most upto-date CAD technology to create construction drawings and making plans. Further, we can have these drawings sent via email, fax, post or courier to any location for a speedy approval or mark up; a service may of our client agree saves a lot of time and hassle.

So remember, our forte is designing solutions with our products — we're here to help you save money.



CALL 1800 246 800 | FAX 1300 763 521 | sales@treadwellgroup.com.au

#### General

#### 1.0 Scope

**1.1** The handrail/guard rail shall conform to the material and fabrications requirements as perthis specification.

#### 2.0 Standards/Related Documents

- **2.1** The handrail/guard rail system shall conform to the applicable sections of:
  - **2.1.1** ASTM E 84 Surface Burning Characteristics of Building Materials.
  - **2.1.2** ASTM D 635 Rate of Burning and/or Extent and Time of Burning of Self-Supporting Plastics in a Horizontal Position.

#### 3.0 Design Criteria

- **3.1** The design criteria of the fibreglass products (FRP) shall be in accordance with governing building codes and generally accepted standards in the FRP industry.
- 3.2 Design live loads shall not exceed those set out in AS 1657-1992, to which Treadwell's RailEX<sup>®</sup> systems has been tested by a NATA approved testing laboratory & conforms.

#### 4.0 Submittals

- **4.1** Shop drawings of all fabricated guard rail/ handrail modules shall be submitted by Treadwell (unless provided by the client) displaying clearly material sizes, types, styles, product codes and including types and sizes of fasteners as well as a layout if required.
- **4.2** Technical data and sample pieces can also be submitted if required.

#### 5.0 Quality Assurance

5.1 Quality surrounds every aspect of Treadwell<sup>™</sup>'s commitment to our superior products and efficiency. Treadwell<sup>™</sup>'s quality assurance strictly adheres to the high quality control standards placed to conform to relevant specifications, codes, Australian Standards and contractual requirements in a timely manner.

#### 6.0 Product Delivery Storage

**6.1** All handrail/guard rail and components or ancillary items shall be fabricated as per the design and piece marked to design drawings.

**6.2** All manufactured materials shall be delivered in unbroken packages.

#### **Product System**

#### 7.0 Manufacturing Process

- 7.1 All fiberglass (FRP) items listed under this section shall be constructed from fiberglass reinforcement and resin of the quality necessary to meet the design requirements and dimensions as specified.
- **7.2** Fibreglass reinforcement shall be continuous roving and shall be in sufficient quantities as required for the application.
- **7.3** Resins shall be (refer to page 23) with chemical formulations as necessary to provide the corrosion resistance, strength and any other physical properties as required.
- 7.4 All finished surfaces are to be smooth, resin-rich free of voids and without dry spots, cracks reinforced areas and all fiberglass reinforced shall be well covered with resin to protect against exposure due to weather or wear.
- 7.5 All fiberglass (FRP) items shall be EITHER non-fire retardant OR have a tested flame spread rating of 25 or less when tested in accordance with the ASTM E-84 Tunnel Test.
- **7.6** All metallic accessories shall be manufactured from 316 Stainless Steel OR galvanized steel OR Monel. (OR refers to specific uncommon customer requests.)
- 7.7 All fittings will be fastened together utilizing Treadwell's unique and registered range of approved 316 Stainless Steel Fixing Systems which must be tightened using the full force with a standard Allen Key.
- **7.8** Handrail/guard rail parts shall then be coated with a two pack paint system to further enhance longevity of this product.
- 7.9 The fiberglass reinforcement content shall be maintained at acceptable levels for a) pultruded items and b) SMC moulded items so as to ensure excellent resilience and performance over time.
- **7.10** All fibreglass material shall have an ultraviolet light inhibiting chemical additive to resist UV degradation.
- **7.11** Colour shall be any Treadwell standard colours (Safety Yellow, Light Grey or a custom color)

#### 8.0 Acceptable Manufacture

The fibreglass (FRP) Ergonomic Round Tubular Handrail System shall be manufactured by Treadwell Group PTY Ltd of Australia.



Are you specifying Treadwell products? To make the process simpler for you, we have standard specifications available in Microsoft Word format. For a copy, simply call us at 1800 246 800 or email us at sales@treadwellgroup.com

# RailEX<sup>®</sup>

# What is RailEX<sup>®</sup> Square Ergonomic Tubular Handrail?

Treadwell's RailEX<sup>®</sup> Ergonomic Square Tubular Guardrail is an industrial rated composite handrail system which combines strength, durability and versatility meaning the system is ideal for use in numerous applications in a vast range of industries. Treadwell can supply RailEX<sup>®</sup> as either components or as fabricated handrail panels ready for installation.

We are pleased to be able to bring you to the most extensive range of FRP guardrail products released yet – Welcome to the RailEX<sup>®</sup> System.

Developed by Treadwell, with the input of designers, and of course, plan operators, at last this system offers you all benefits of traditional guardrail systems without the inherent problems – corrosion, welding and hot works permits for onsite modifications. Furthermore, this unique system is a first to be tested and conform with Australian Standards. AS 1657-1992 - RailEX<sup>®</sup> is the 'fit and forget' handrail system.



#### **RailEX®** Features and Benefits vs. Traditional Alternatives

	RailEX®	Stainless Steel	Galvanised Steel	Aluminium	Timber
Chemical Resistance	• • • • •	• • • •	•	• • •	• • • •
Strength	••••	• • • • •	• • • • •	• • • • •	••
Lightweight	• • • • •	•	•	• • • • •	••
Electrical Resistance	••••	•	•	••••	••••

#### **EX-Series® Standard Colours**

Treadwell's Standard Colours are Safety Yellow and Light Grey.

Contact Customer Service on 1800 246 800 or email us at sales@ treadwellgroup.com.au for custom requirements – custom colours are available on request.

#### Did You Know?

Treadwell has the resource and expertise to fabricate handrail to your exact requirements and furthermore, we specialize in drafting to save you the bother. See page 22 for more details.



#### FAQ's

#### Dubious about the actual strength of FRP handrail?

 $\ensuremath{ Q : }$  Are RailEX® handrails are the strongest type of non-metallic handrail available?

A: They are, based on equal product weights comparisons. - For higher strength and stiffness, RailEX<sup>®</sup> handrail panels incorporate glass reinforcing which no other plastic handrail features; for example, polypropylene handrails, which can be simply welded and are light-weight, will be affected by a much smaller temperature range than FRP and will not retain their structural integrity, especially on hot days outdoors.

- Likewise, for additional strength, RailEX $^{\odot}$  panels typically contain 15-20% more reinforcing content (glass) in comparison to alternative FRP handrail systems on the market.

#### You're perhaps au fait with metal, but not FRP?

 $\ensuremath{{\rm Q}}\xspace$  : How simply can I modify RailEX® handrail on site or even once it is installed?

A: Very simply. All that will be required is the correct tools to undertake the job, which consist mainly of simple carpenters' tools. All fittings are mechanically fastened and can be simply released by undoing fixings.

#### FRP handrail - why, when the frame must be metal?

**Q**: Is there a lot of point utilising RailEX<sup>®</sup> handrails, even though we are working in a corrosive environment, if frame work will be being built out of mild steel due to stainless steel not being viable?

A: Certainly there is. For industrial applications, Treadwell offers a family of FRP building products including structural shapes, grating, cladding and roofing, louvres, ridge vents & many other non-corrosive solutions, and our expertise includes in-house design and fabrication services.

#### How can you guarantee RailEX® will last outdoors?

**Q:** Does RailEX<sup>®</sup> offer better UV protection that alternative FRP materials?

A: Yes, RailEX<sup>®</sup> has additional means of UV protection.

- Railex<sup>®</sup>, which is only ever produced with premium EX-Series<sup>®</sup> Resin Systems, incorporates an optimum amount of UV inhibitors and stabilisers within the material.

- For longevity of surface serviceability, RailEX $^{\otimes}$  surface veils i pre-finished with a factory applied two pack surface coating.

# One of the most common questions asked is about the cost of Treadwell products.

**Q:** How does RailEX<sup>®</sup> compare to stainless steel in price?

A: Treadwell's FRP materials are normally less than the cost of stainless steel.

**Q:** How does RailEX<sup>®</sup> compare to carbon steel in price?

A: Treadwell's FRP materials are generally more expensive than carbon steel when comparing material costs. However, when factoring in installation, handling, transportation and other associated expenses, the total installed cost of FRP is therefore more competitive.

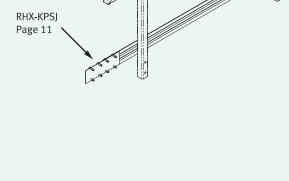
Q: How does RailEX<sup>®</sup> compare to aluminium in price?

A: Treadwell's FRP materials are usually priced competitively with aluminium and the total installed cost generally makes FRP a more price competitive choice than aluminium.

**Q:** How does RailEX<sup>®</sup> compare to wood in price?

A: Treadwell's FRP materials cannot compete with wood on price alone. Customers considering using FRP in place of wood should evaluate the strength, not the resistance and over all performance requirements for the application and choose the best material accordingly.

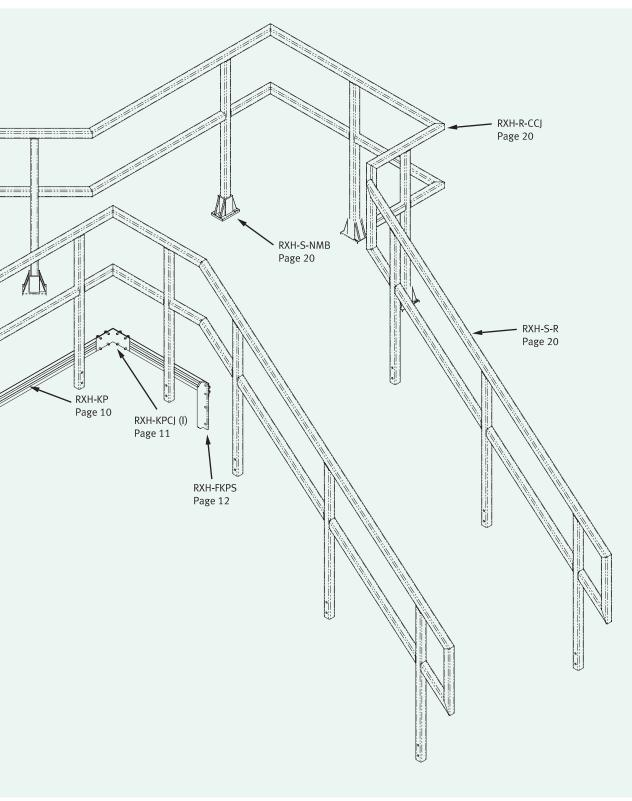
# RailEX<sup>®</sup> SQ



This illustration is for parts visualization only and does not represent an actual layout.



# **UARE** Overview



Standard Componentry

# **RailEX® Square Componentry**



#### **RailEX® Square Componentry**

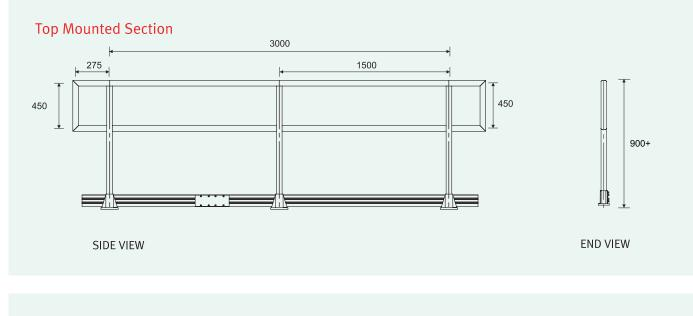
Developed to compliment Treadwell's range of corrosion resistant structural solutions, RailEX<sup>®</sup> offers you the ideal solution for the harshest of destructive, chemical, laden environments, both inside and out.

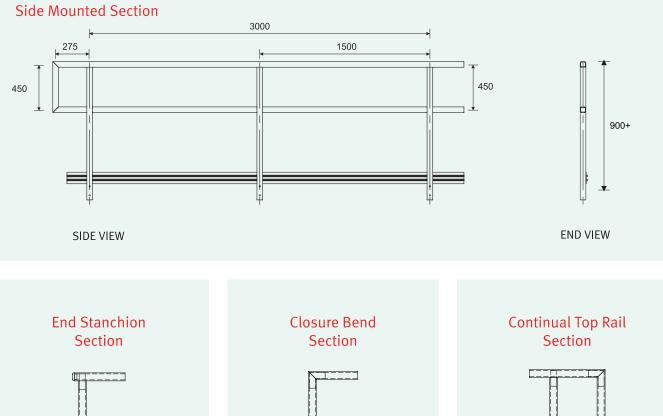
All of the RailEX<sup>®</sup> components are completely fibreglass reinforced plastic (FRP) and are coated with a two pack UV resistant coating to provide the peace of mind that premature breakdown of the product will not result from exposure to elements.

RXH-R-TR			R	KH-R-MR		
		UARS				
Fixing Code: N/A	Maximum Length:	3 metres	Fixin	g Code: N/A	Parts/Unit:	Тwo
Description: Standard Fibreglass Rail			Desc Stan	ription: dard Round Fibreglass I	Mid Rail	
RXH-R-ST			Standard Componentry	RXH-R-ST		
		One		Fixing Code: EXH-SF	K Parts/Unit	One
Fixing Code: N/A Description:	Parts/Unit:			Description:		One



# **RailEX® Square Typical Sections**





# RailEX<sup>®</sup> Square Specification Guide

#### General

#### 1.0 Scope

**1.1** The handrail/guard rail shall conform to the material and fabrications requirements as perthis specification.

#### 2.0 Standards/Related Documents

- **2.1** The handrail/guard rail system shall conform to the applicable sections of:
  - **2.1.1** ASTM E 84 Surface Burning Characteristics of Building Materials.
  - **2.1.2** ASTM D 635 Rate of Burning and/or Extent and Time of Burning of Self-Supporting Plastics in a Horizontal Position.

#### 3.0 Design Criteria

- **3.1** The design criteria of the fibreglass products (FRP) shall be in accordance with governing building codes and generally accepted standards in the FRP industry.
- 3.2 Design live loads shall not exceed those set out in AS 1657-1992, to which Treadwell's RailEX<sup>®</sup> systems has been tested by a NATA approved testing laboratory & conforms.

#### 4.0 Submittals

- **4.1** Shop drawings of all fabricated guard rail/ handrail modules shall be submitted by Treadwell (unless provided by the client) displaying clearly material sizes, types, styles, product codes and including types and sizes of fasteners as well as a layout if required.
- **4.2** Technical data and sample pieces can also be submitted if required.

#### 5.0 Quality Assurance

5.1 Quality surrounds every aspect of Treadwell<sup>™</sup>'s commitment to our superior products and efficiency. Treadwell<sup>™</sup>'s quality assurance strictly adheres to the high quality control standards placed to conform to relevant specifications, codes, Australian Standards and contractual requirements in a timely manner.

#### 6.0 Product Delivery Storage

**6.1** All handrail/guard rail and components or ancillary items shall be fabricated as per the design and piece marked to design drawings.

**6.2** All manufactured materials shall be delivered in unbroken packages.

#### **Product System**

#### 7.0 Manufacturing Process

- 7.1 All fiberglass (FRP) items listed under this section shall be constructed from fiberglass reinforcement and resin of the quality necessary to meet the design requirements and dimensions as specified.
- **7.2** Fibreglass reinforcement shall be continuous roving and shall be in sufficient quantities as required for the application.
- **7.3** Resins shall be (refer to page 23) with chemical formulations as necessary to provide the corrosion resistance, strength and any other physical properties as required.
- 7.4 All finished surfaces are to be smooth, resin-rich free of voids and without dry spots, cracks reinforced areas and all fiberglass reinforced shall be well covered with resin to protect against exposure due to weather or wear.
- 7.5 All fiberglass (FRP) items shall be EITHER non-fire retardant OR have a tested flame spread rating of 25 or less when tested in accordance with the ASTM E-84 Tunnel Test.
- **7.6** All metallic accessories shall be manufactured from 316 Stainless Steel OR galvanized steel OR Monel. (OR refers to specific uncommon customer requests.)
- 7.7 All fittings will be fastened together utilizing Treadwell's unique and registered range of approved 316 Stainless Steel Fixing Systems which must be tightened using the full force with a standard Allen Key.
- **7.8** Handrail/guard rail parts shall then be coated with a two pack paint system to further enhance longevity of this product.
- 7.9 The fiberglass reinforcement content shall be maintained at acceptable levels for a) pultruded items and b) SMC moulded items so as to ensure excellent resilience and performance over time.
- **7.10** All fibreglass material shall have an ultraviolet light inhibiting chemical additive to resist UV degradation.
- **7.11** Colour shall be any Treadwell standard colours (Safety Yellow, Light Grey or a custom color)

#### 8.0 Acceptable Manufacture

The fibreglass (FRP) Ergonomic Round Tubular Handrail System shall be manufactured by Treadwell Group PTY Ltd of Australia.



Are you specifying Treadwell products? To make the process simpler for you, we have standard specifications available in Microsoft Word format. For a copy, simply call us at 1800 246 800 or email us at sales@treadwellgroup.com

# RailEX

# EX-Series<sup>®</sup> Resin Systems

#### **Options Overview**

O-Series<sup>™</sup> is an architectural grade Polyester Resin System with a moderate chemical resistance. O-Series is a good choice for commercial or light industrial applications, especially in areas where moisture is prevalent. O-Series is often utilized for public infrastructure applications were it has been proven to outperform tradition timber decking products.

I-Series<sup>™</sup> is a premium Isopthalic Resin System. This system provides an intermediate level of chemical resistance and is the correct choice for areas subjected to splash and spill contact with harsh chemicals. This system is an excellent general-purpose resin and is a more favourably priced alternative to the vinyl ester system. This system has a flame spread of 25 or less.

V-Series<sup>™</sup> Vinyl Ester Resin System is a high quality and is the most chemical resistant system offered in the industry and has been developed for use in environments where fibreglass/FRP products are subject to frequent and direct contact with the harshest of chemicals: including a broad range of acids and caustics. This system has a flame spread of 25 or less.

P-Series<sup>™</sup> Phenolic Resin System is a system designed specifically for use where fire resistance, low smoke and low toxic fumes are critical. P-Series is typically used in offshore applications and confines spaces where such criteria are an absolute necessity. This system is tested in accordance with ASTM E-84. Various products also conforming to US Coast Guard Approvals, Level 2 and 3, are also offered by Treadwell. This particular Resin System has a flame spread rating of 5 and a smoke density rating of 5.

Information contained in this guide is based on data collected from several years of actual industrial applications. Recommendations are based on conservative evaluations of the changes which occur in certain properties of replicate laminates after exposures of one year or longer, both in the laboratory and the field.

Temperatures are neither the minimum nor the maximum but represent standard test conditions (Room Temperature & 70°C). The products may be suitable at higher temperatures but individual test data should be required to

	I-Se	ries	V-Series		
Chemical	Room Temp	70°C	Room Temp	70°C	
Acetaldehyde	-	-	-	-	
Acetic Acid o-25%	•	•	•	•	
Acetic Acid 25-50%	•	-	•	•	
Acetic Anhydride	-	-	-	-	
Acetone	-	-	-	-	
Acrylonitrile	-	-	-	-	
Alcohol, Butyl	-	-	•	-	
Alcohol, Ethyl 10%	-	-	•	66	
Alcohol, Ethyl 100%	-	-	•	-	
Alcohol, Isopropyl 10%	-	-	•	66	
Alcohol, Isopropyl 10%	-	-	•	-	
Alcohol, Methyl 10%	-	-	•	66	
Alcohol, Methyl 10%	-	-	-	-	
Alcohol, Methyl Isobutyl	-	-	•	66	
Alcohol, Secondary Isobutyl	-	-	•	66	
Alum	•	•	•	•	
Aluminium Chloride	•	•	•	•	
Aluminium Hydroxide	•	-	•	49	
Aluminium Nitrate	•	•	•	•	

## **Chemical Resistance Guide**

establish such suitability. Contact Treadwell for any special applications that you may have.

The recommendations (•: resistant: – :not resistant) contained in this specification sheet are made without guarantee or representation as to results. We suggest that you evaluate these recommendations and suggestions in your own laboratory oractual field trial prior to use. Our responsibility for claims arising from breach of warranty, negligence, or otherwise is limited to the purchase price of the material.

	I-Se	ries	V-Series		
Chemical	Room Temp	70°C	Room Temp	70°C	
Acetaldehyde	•	•	•	•	
Acetic Acid 0-25%	-	-	•	38	
Acetic Acid 25-50%	-	-	•	38	
Acetic Anhydride	•	-	•	49	
Acetone	-	-	•	49	
Acrylonitrile	-	-	•	49	
Alcohol, Butyl	•	-	•	49	
Alcohol, Ethyl 10%	-	-	•	49	
Alcohol, Ethyl 100%	•	-	•	49	
Alcohol, Isopropyl 10%	•	-	•	49	
Alcohol, Isopropyl 10%	-	-	•	49	
Alcohol, Methyl 10%	•	•	•	49	
Alcohol, Methyl 10%	-	-	•	49	
Alcohol, Methyl Isobutyl	-	-	•	49	
Alcohol, Secondary Isobutyl	•	•	•	•	
Alum	•	-	•	•	
Aluminium Chloride	-	-	•	•	
Aluminium Hydroxide	•	-	•	•	
Aluminium Nitrate	•	-	•	•	

# TREADWELL ACCESS SYSTEMS

# **Chemical Resistance Guide (cont)**

	I-Se	ries	V-Se	eries
Chemical	Room Temp	70°C	Room Temp	70°C
Barium Hydroxide	-	_	•	49
Barium Sulfate	•	•	•	•
Barium Sulfide	_	_	•	•
Beer	•	_	•	49
Benzene	-	_	_	-
5% Benzene in Kerosene	•	_	•	•
Benzene Sulfonic Acid	•	•	•	•
Benzoic Acid	•	_	•	•
Benzyl Alcohol	-	_	•	-
Benzyl Chloride	-	-	-	-
Brass Plating Solution:				
–3% Copper Cyanide	-	-	•	•
–6% Sodium Cyanide	-	-	•	•
–1% Zinc Cyanide	-	-	•	•
-3% Sodium Carbonate	-	-	•	•
Butyl Acetate	-	-	-	-
Butyric Acid 0-50%	•	_	•	•
Butylene Glycol	•	•	•	•
Cadmium Chloride	•	-	•	•
Cadmium Cyanide Plating Soln:				
–3% Cadmium Oxide	-	-	•	49
–6% Sodium Cyanide	-	_	•	49
–1% Caustic Soda	-	-	•	49
Calcium Bisulfate	•	•	•	•
Calcium Carbonate	•	-	•	•
Calcium Chlorate	•	•	•	•
Calcium Chloride	•	•	•	•
Calcium Hydroxide	•	-	•	49
Calcium Hypochlorate	•	-	•	49
Calcium Nitrate	•	•	•	•
Calcium Sulfate	•	•	•	•
Calcium Sulfite	•	•	•	•
Caprylic Acid	•	-	•	•
Carbon Dioxide	•	•	•	•
Carbon Disulfade	-	-	-	-
Carbon Monoxide	•	•	•	•
Carbon Tetrachloride	-	-	•	38
Carbon Acid	•	-	•	•
Castor Oil	•	•	•	•
Carbon Methyl Cellulose	-	-	•	49
Chlorinated Wax	-	-	•	•
Chlorine Dioxide/Air	•	-	•	•
Chlorine Dioxide, Wet Gas	-	-	•	•
Chlorine, Dry Gas	-	-	•	•
Chlorine, Wet Gas	-	-	•	•
Chlorine, Liquid	-	-	-	-

	I-Se	ries	V-Series	
Chemical	Room Temp	70°C	Room Temp	70°C
Chlorine, Water	-	-	•	•
Chloroacetic Acid o-50%	-	-	•	38
Chlorobenzene	-	-	-	-
Chloroform	-	-	-	-
Chlorosulfonic Acid	-	-	-	-
Chromic Acid 20%	-	-	•	49
Chromic Acid 30%	-	-	-	-
Chromium Sulfate	•	•	•	•
Citric Acid	•	•	•	•
Coconut Oil	•	-	•	•
Copper Chloride	•	•	•	•
Copper Cyanide	-	-	•	•
Copper Fluoride	-	-	•	•
Copper Nitrate	•	•	•	•
Copper Plating Solution				
–Copper Cyanide	-	-	•	•
–10.5% Copper	-	-	•	•
–4% Copper Cyanide	-	-	•	•
– 6% Rochelle Salts	-	-	•	•
Copper Brite Plating:				
– Caustic Cyanide	-	-	•	38
Copper Plating Solution				
–45% Copper Fluorobrate	-	-	•	•
–19% Copper Sulfate	-	-	•	•
–8% Sulfuric acid	-	-	•	•
Copper Matte Dipping Bath:				
–30% Ferric Chloride	-	-	•	•
–19% Hydrochloric	-	-	•	•
Copper Picking Bath:				
-10% Ferric Sulfate	-	-	•	•
–10% Sulfric Acid	-	-	•	•
Copper Sulfate	•	•	•	•
Corn Oil	•	-	•	•
Corn Starch-Slurry	•	-	•	•
Corn Sugar	•	-	•	•
Cottonseen Oil	•	-	•	•
Crude Oil, Sour	•	-	•	•
Crude Oil, Sweet	•	-	•	•
Cyclohexane	•	-	•	49
Detergents, Sulfonated	•	-	•	•
Di-Ammonium Phosphate	-	-	•	•
Dibromophenol	-	-	-	-
Dibutyl Ether	-	-	•	49
Dichloro Benzene	-	-	-	-
Dichloroethylene	-	-	-	-
Diesel Fuel	•	-	•	•

# RailEX®

# Chemical Resistance Guide (cont)

	I-Series		V-Series		
Chemical	Room	70°C			
	Temp	70°C	Temp	70°C	
Diethylene Glycol	•	-	•	•	
Dimethyl Phthalate	-	-	•	•	
Dioctyl Phthalate	-	-	•	•	
Dipropylene Glycol	•	-	•	•	
Dodecyl Alcohol	-	-	•	•	
Esters, Fatty Acids	•	•	•	•	
Ethyl Acetate	-	-	-	-	
Ethyl Benzene	-	-	-	-	
Ethyl Ether	-	-	-	-	
Ethylene Glycol	•	•	•	•	
Ethylene Dichloride	-	-	-	-	
Fatty Acids	•	•	•	•	
Ferric Chloride	•	•	•	•	
Ferric Nitrate	•	•	•	•	
Ferric Sulfate	•	•	•	•	
Ferrous Chloride	•	•	•	•	
Ferrous Nitrate	•	•	•	•	
Ferrous Sulfate	•	•	•	•	
8-8-8 Fertiliser	•	-	•	49	
Fertiliser:					
– Urea Ammonium Nitrate	-	-	•	49	
Fuel Gas	-	-	•	•	
Fluoboric Acid	-	-	•	49	
Fluosilicic Acid o-20%	-	-	•	•	
Formaldehyde	•	-	•	•	
Formic Acid	•	-	•	•	
Fuel Oil	•	_	•	•	
Gas Natural	•	_	•	•	
Gasoline, Auto	•	_	•	•	
Gasoline, Aviation	•	_	•	•	
Gasoline, Ethyl	•	_	•	•	
Gluconic Acid	•	_	•	•	
Gasoline, Sour	•	_	•	•	
Glucose	•	•	•	•	
Glycerine	•	•	•	•	
Glycol, Ethylene	•	•	•		
Glycol, Propylene	•	•	•	•	
Glycolic Acid	•	_	•	•	
Gold Playing Solution:					
– 63% Potassium Ferrocyanide	_	_			
- 2% Potassium Gold Cyanide	_	_			
– 8% Sodium Cyanide					
	-				
Heptane					
Hexane		_			
Hexylene Glycol	•	•	•	•	
Hydraulic Fluid	•	-	•	•	

	I-Series		V-Series		
Chemical		70°C			
	Room Temp	70°C	Room Temp	70°C	
Hydrobromic Acid 0-25%	•	-	•	•	
Hydrochloric Acid o-37%	•	-	•	•	
Hydrocyanic Acid	•	-	•	•	
Hydrofluoric Acid 10%	-	-	•	-	
Hydrofluosilicic Acid, 10%	-	-	•	•	
Hydrogen Bromide, Wet Gas	-	-	•	•	
Hydrogen Chloride, Dry Gas	-	-	•	•	
Hydrogen Chloride, wet Gas	-	-	•	•	
Hydrogen Peroxide	-	-	•	49	
Hydrogen Sulfide, Dry	•	-	•	•	
Hydrogen Sulfide, Aqueous	•	-	•	•	
Hydrogen Fluoride, Vapour	-	-	•	•	
Hydrosulfite Bleach	-	-	•	49	
Hydrochlorus Acid 1-10%					
Iron Plating Solution					
-45% Fecl: 15%Cacl	-	-	•	•	
-20% Fecl: 11%(NH4)2 S04	-	-	•	•	
Iron and Steel Cleaning Bath:					
-9% Hydrochloric: 23% Sulfuric	-	-	•	•	
Isopropyl Amine	-	-	•	38	
Isopropyl Palmitate	•	•	•	•	
Jet Fuel	•	-	•	•	
Kerosene	•	-	•	•	
Lactic Acid	•	-	•	•	
Lauroyl Chloride	-	-	•	•	
Lauric Acid	•	-	•	•	
Lead Acetate	•	-	•	•	
Lead Chloride	•	-	•	•	
Lead Nitrate	•	-	•	•	
Lead Plating Solution:					
–.8% Fluoboric, o.4% Boric Acid	-	-	•	•	
Levulinic Acid	•	-	•	•	
Linseed Oil	•	•	•	•	
Lithium Bromide	•	•	•	•	
Lithium Sulfate	•	•	•	•	
Magnesium Bisulfate	•	_	•	•	
Magnesium Carbonate	•	-	•	•	
Magnesium Chloride	•	•	•	•	
Magnesium Hydroxide	-	-	•	60	
Magnesium Nitrate	•	-	•	•	
Magnesium Sulfate	•	•	•	•	
Maleic Acid	•	•	•	•	
Mercuruc Chloride	•	-	•	•	
Mercurous Chloride	•	_	•	•	
Methylene Chloride	_	_	_	_	
Methyl Ethyl Ketone	_	_	_	_	
, ,					

# TREADWELL ACCESS SYSTEMS

# **Chemical Resistance Guide (cont)**

	I-Series		V-Series	
Chemical	Room Temp	70°C	Room Temp	70°C
Methyl Isobutyl Carbitol	-	_	-	_
Methanol (See Alcohol)	•	-	•	•
Methyl Isobutil Ketone	-	-	-	-
Methyl Styrene	-	-	-	-
Mineral Oils	•	•	•	•
Molybdenum Disulfide	•	-	•	•
Monochloro Acetic Acid	-	-	-	-
Monoethyanolamine	-	-	-	-
Motor Oil	•	•	•	•
Myristic Acide	-	-	•	•
Naptha	•	•	•	•
Napthaline	•	-	•	•
Nickel Chloride	•	•	•	•
Nickel Nitrate	•	•	•	•
Nickel Plating				
-8% Lead, o.8 Fluoboric Acid	-	-	•	•
–o.4% Boric Acid	-	-	•	•
Nickel Plating:				
–11% Nickel Sulfate	•	-	•	•
–2% Nickel Chloride	•	-	•	•
-1% Boric Acid	•	-	•	•
Nickel Plating:				
-44% Nickel Sulfate	•	-	•	•
– 4% Ammonium Chloride	•	-	•	•
-4% Boric Acid	•	-	•	•
Nickel Sulfate	•	•	•	•
Nitric Acid 0.5%	•	•	•	•
Nitric Acid 20%	-	-	•	49
Nitric Acid Fumes	-	-	-	-
Nibrobenzene	-	-	-	-
Octanoci Acid	•	-	•	•
Oil, Sour Crude	•	•	•	•
Oil, Sweet Crude	•	•	•	•
Oleic Acid	•	•	•	•
Oleum (Fuming Sulfuric)	-	-	-	-
Olice Oil	•	•	•	•
Oxalic Acid	•	•	•	•
Peroxide Bleach				
–25 Sodium Peroxide 95%	•	•	•	•
–0.025% Epsom Salts	•	•	•	•
-5% Sodium Silicate 42.Be	•	•	•	•
–1.4% Sulfuric Acid 66.Be	•	•	•	•
Phenol	-	-	-	-
Phenol Sulfonic Acid	-	-	-	-
Phosphoric Acid	•	•	•	•
Phosphoric Acid Fumes	•	•	•	•


	I-Se	ries	V-Series	
Chemical	Room Temp	70°C	Room Temp	70°C
Phosphorus Pentoxide	•	•	•	•
Phosphorus Trichloride	-	-	-	-
Phthalic Acid	•	•	•	•
Pickling Acids (Sulfuric & Hydrochloric)	•	•	•	•
Picric Acid, Alcoholic				
Polyvinyl Acetate Latex	•	-	•	•
Polyvinyl Alcohol	•	-	•	38
Polyvinyl Chloride Latex W/35 (Parts Dop)	-	-	•	49
Potassium Aluminum Sulfate	•	•	•	•
Potassium Bicarbonate	•	-	•	60
Potassium Bromide	•	-	•	38
Potassium Carbonate	•	-	•	60
Potassium Chloride	•	•	•	•
Potassium Dichromate	•	-	•	60
Potassium Ferricyanide	•	•	•	•
Potassium Ferrocyanide	•	•	•	•
Potassium Hydroxide	-	-	•	66
Potassium Nitrate	•	•	•	•
Potassium Permanganate	•	-	•	60
Potassium Persulfate	•	_	•	•
Potassium Sulfate	•	•	•	•
Propionic Acid 1-50%	_	_	•	49
Propionic Acid 50-100%	-	-	-	-
Propylene Glycol	•	•	•	•
Pulp Paper Mill Effluent	•	-	•	•
Pyridine	-	-	-	-
Salicylic Acid	-	-	•	60
Sebacic Acid	-	-	•	•
Selenious Acid	-	-	•	•
Silver Nitrate	•	•	•	•
Silver Plating Solution:				
–4% Silver Cyanide	-	-	•	•
–7% Potassium Cyanide	-	-	•	•
–5% Sodium Cyanide	-	-	•	•
-2% Potassium Carbonate	-	-	•	•
Soaps	•	-	•	•
Sodium Acetate	•	-	•	•
Sodium Benzonate	•	-	•	•
Sodium Bicarbonate	•	•	•	•
Sodium Bifluoride	•	-	•	49
Sodium Bisulfate	•	•	•	•
Sodium Bisulfite	•	•	•	•
Sodium Bromate	•	•	•	60
Sodium Bromide	•	•	•	•
Sodium Carbonate 0-25%	•	-	•	•

# RailEX<sup>®</sup>

Chemica	Resistance	Guide	(cont)

Chemical	I-Se	ries	V-Series	
Cnemical	Room Temp	70°C	Room Temp	70°C
Sodium Chlorate	•	-	•	•
Sodium Chloride	•	•	•	•
Sodium Chlorite	•	-	•	•
Sodium Chromite	•	•	•	•
Sodium Cyanide	•	-	•	•
Sodium Dichromate	•	•	•	•
Sodium Di-Phosphate	•	•	•	•
Sodium Ferricyanide	•	•	•	•
Sodium Fluoride	•	-	•	49
Sodium Fluoro Silicate	-	-	•	49
Sodium Hexametaphosphates	-	-	•	38
Sodium Hydroxide 0-5%	-	-	•	66
Sodium Hydroxide 5-25%	-	-	•	66
Sodium Hydroxide 50%	-	-	•	66
Sodium Hydrosulfide	•	-	•	•
Sodium Hypochlorite	•	-	•	66
Sodium Lauryl Sulfate	•	•	•	•
Sodium Mono-Phosphate	•	•	•	•
Sodium Nitrate	•	•	•	•
Sodium Silicate	•	_	•	•
Sodium Sulfate	•	•	•	•
Sodium Sulfide	•	_	•	•
Sodium Sulfite	•	-	•	•
Sodium Tetra Borate	•	•	•	•
Sodium Thiocyanate	-	-	•	•
Sodium Thiosulfate	•	_	•	•
Sodium Tripolyphosphate	•	-	•	•
Sodium Xylene Sulfonate	•	_	•	•
Sodium Solutions	•	_	•	•
Sodium Crude Oil	•	•	•	•
Soya Oil	•	•	•	•
Stannic Chloride	•	•	•	•
Stannous Chloride	•	•	•	•
Stearic Acid	•	•	•	•
Styrene	_	_	_	_
Sugar, Beet And Cane Liquor	•	_	•	•
Sugar, Sucrose	•	•	•	•
Sulfamic Acid	•	_	•	•
Sulfanilic Acid		_	•	
Sulfated Detergents	•	_	•	•
Sulfur Dioxide, Dry Or Wet	_	_	•	
	_	_		
Sulfur Trioxide/Air Sulfuric Acid 0-30%		•	•	•
	_	_		
Sulfuric Acid 50-50%		_	•	•
Sulfuric Acid 50-70% Sulfurous Acid	_	-	•	49
Sullulous Acid	-	-	•	38

	I-Se	ries	V-Se	ries
Chemical	Room Temp	70°C	Room Temp	70°C
Superphosphoric Acid (76% P2 05)	•	-	•	•
Tall Oil	•	-	•	60
Tannic Acid	•	-	•	66
Tartaric Acid	•	•	•	•
Thionyl Chloride	-	-	-	-
Tin Plating:				
– 18% Stannous Fluorborate	-	-	•	•
– 7% Tin	-	-	•	•
– 9% Fluoroboric Acid	-	-	•	•
– 2% Boric Acid	-	-	•	•
Toluene	-	-	-	-
Toluene Sulfonic Acid	-	-	•	•
Transformer Oils:				
– Mineral Oil Types	•	•	•	•
– Chloro-Phenyl Types)	•	•	•	•
Trichlor Acetic Acid	•	-	•	•
Trichlorethylene	-	-	-	-
Trichloropenol	-	-	-	-
Tricresyl Phosphate	-	-	•	49
Tridecylbenzene Sulfonate	•	-	•	•
Trisodium Phosphate	•	-	•	•
Turpentine	-	-	•	38
Urea	-	-	•	38
Vegetable Oils	•	•	•	•
Vinegar	•	•	•	•
Vinyl Acetate	-	-	-	-
Water:				
– Deionised				
- Demineralised	•	•	•	•
– Distilled	•	•	•	•
– Fresh – Salt	•	•	•	•
– Sea				
White Liquor (Pulp Mill)	-			
Xylene Zinc Chlorate	-	-	-	-
Zinc Nitrate				
Zinc Plating Solution:				
– 9% Zinc Cyanide	-	-	•	49
– 4% Sodium Cyanide	_	_	•	49
-9% Sodium Hydroxide	_	_	•	49
Zinc Plating Solution:				.,
– (49% Zinc Fluoroborate	•	-	•	•
– 5% Ammonium Chloride	•	_	•	•
– 6% Ammonium Fluoroborate	•	_	•	•
Zinc Sulfate	•	•	•	•



It was requested that a series of load tests be performed on a fiberglass handrail in accordance with AS 1657 "Fixed Platforms, Walkways, Stairways and Ladders – Design, Construction and Installation" - 2013.

#### 2.0 LOAD TESTING

Industrial

The samples was installed in its standard configuration and the various loads as required by AS 1657 section 6 and appendix B were applied with the following results obtained;

	2.1 D	EFELCT	TION L	OADING
--	-------	--------	--------	--------

Test Unit	F-RXH-R (1m high x 3m long)
Footing	F-RXH-R-SMB (facia mount)
Horizontal point load test on post	End post
Preload	30.1 kg
Test load	61.2 kg
Test hold time:	2 minutes
Deflection under load:	51mm
Deflection after load removed:	1mm
Test date:	25/02/2016
Result:	Sample complies with AS 1657




www.alsglobal.com

RIGHT SOLUTIONS RIGHT PARTNE

RailEX<sup>®</sup>

Appendix



Test Unit	F-RXH-R (1m high x 3m long)	
Footing	F-RXH-R-NMB (flat mount)	
Horizontal point load test on post	End post	
Preload	30.1 kg	
Test load	61.2 kg	
Test hold time:	2 minutes	
Deflection under load:	87mm	
Deflection after load removed:	3mm	
Test date:	01/03/2016	
Result:	Sample complies with AS 1657	



Industrial (


Accreditation No: 219 Site No. : 14309 Accredited for compliance with ISO/AEC 17025 All work is subject to can Bandard terms and conditions available on our website

All work is subject to our standard terms and conditions available on our website
tho //www.sciologi.com/-modulaFiled/bytectanduous/sciolaread/output/sciolaread/scio

www.alsglobal.com


RIGHT SOLUTIONS RIGHT PARTNE

# Notes




# **RailEX**°

# Notes




## Notes









# TREADWELL

Treadwell Access Systems, EX-Series<sup>®</sup>, GratEX<sup>®</sup>, GridEX<sup>®</sup>, MoultrEX<sup>®</sup> and StormChief<sup>®</sup> are all registered brands of Treadwell Group Pty Ltd. All pictures and information are supplied as a guide only. The complete range of Treadwell Access Systems products are developed, refined, made to meet and exceed stringent specifications for the worldwide market.

Important Note: Sales of products are subject to our Terms and Conditions which are available upon request. All specifications and photos are a guide only and are subject to change without notice. Please ring to confirm details. Treadwell access system products only comply with relevant standards mentioned within this publication when installed and used as they are designed to be.



